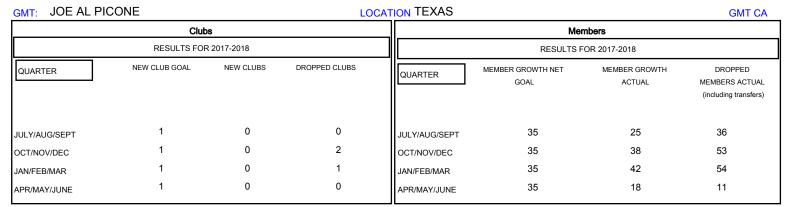
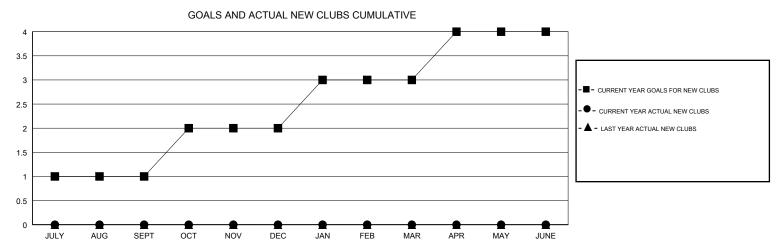


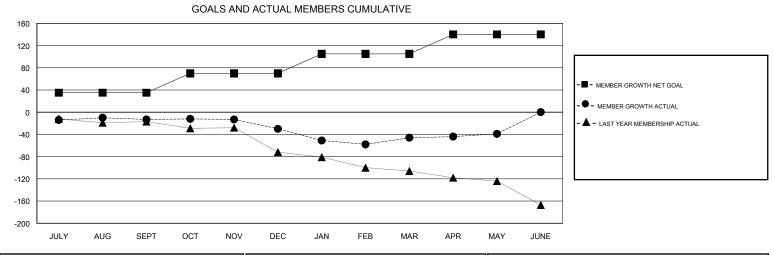
MONTHLY MEMBERSHIP PROGRESS REPORT

District 2 E1

Results as of: 05/31/2018







DROPPED CLUBS: 3		28 CLUBS OF 51 ADDED 1 OR MORE NEW MEMBERS	GENDER DISTRIBUTION MALE 798 (72.94%) FEMALE 296 (27.06%)	
DROPPED MEMBERS			Women Percentage Fiscal Year Goal: 35%	
DECEASED	8	CLICK HERE FOR CUMULATIVE MEMBERSHIP DATA	TOTAL FAMILY UNIT MEMBERS	102
CLUB CANCELLED	16		FAMILY MEMBERS PAYING HALF	51
OTHER	130		DUES	
TOTAL	154			